





Research, Education, and Economics Information System An Introduction

September 16, 2005 Valerie Boykin and William J. Bristow

Agenda

What is REEIS?

- What does it do?
- Why would I use it?
- Who can use it?
- What data is in it?
- How do I get to it?
- How is it organized?
- Who is responsible for building it?
- Who do I contact about it?

- What's in the future?
 - Data marts
 - User driven delivery
 - User interface improvements
- Demonstration

What is REEIS?

Description

A source of data:

 REEIS collects, consolidates, and stores data about research, education and extension efforts conducted by USDA and its partner institutions

• With user-friendly analysis tools included:

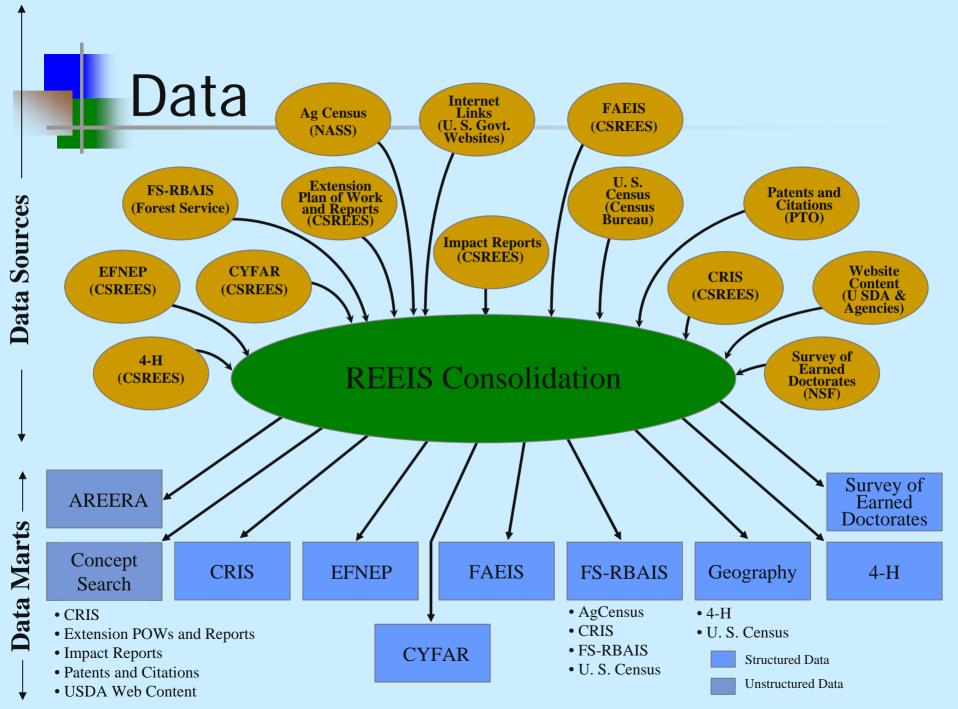
- Tabular reports with drill up and drill down capability and drop down lists to select parameters
- Graphical reports
- Data downloads
- Text search
- That is readily accessible:
 - Available to everyone through the Internet



- Better enable analysis, management, and evaluation of USDA supported programs, projects, and activities
 - How has enrollment in EFNEP affected Head Start enrollment?
 - What is the trend in the number of students awarded degrees in Agricultural Economics?
 - What is the reported level of expenditure for each National Goal in 2000 vs. 2001?
- Provide a means for data retrieval across programs

Target Users

- National Program Leaders
- Program analysts
- Partners in research, education, and extension efforts
- The Public



Access

www.reeis.usda.gov



Access Through CSREES Website

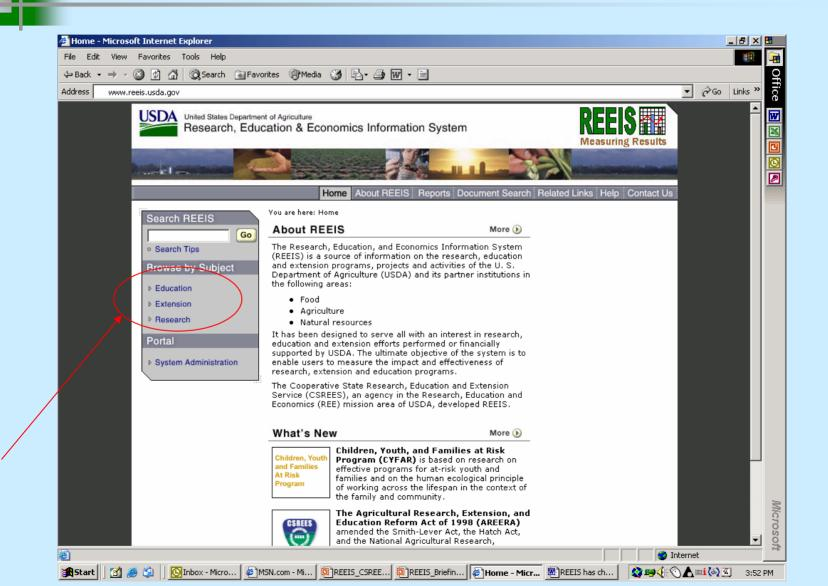
www.csrees.usda.gov

🖆 Cooperative State Research, Education, and Extension Service (CSREES) of USDA - Microsoft Internet Explorer	_ 8 × 5	
File Edit View Favorites Tools Help		
🗢 Back 🔻 🔿 🖌 🔯 🚰 🔯 Search 📾 Favorites 🞯 Media 🎯 🗟 🔹 🎒 🖬		ç
Address 🗃 http://www.csrees.usda.gov/	Links »	Office
Cooperative State Research, Education, and Extension Service CSREES advances knowledge for agriculture, the environment, human health and well being, and communities through national program leadership and federal assistance.		
National Emphasis Areas Agricultural & Food Biosecurity Agricultural Systems Animals & Animal Products Biotechnology & Genomics Economics & Commerce Families, Youth, & Communities Food, Nutrition, & Health Natural Resources & Environment Pest Management Plants & Plant Products Technology & Engineering Advanced Search		
Newsroom Highlights		
Iowa project helps food business entrepreneurs find new markets Image: 2004 CSREES Administrative Officer's Meeting Sunflowers and the birds they attract help control insect pests on crops U.S. Department of Agriculture FirstGov White House Grants.gov CRIS REEIS FOIA Accessibility Privacy Non-Discrimination Information Quality Image: Contact Web Comments? Last Updated April 14, 2004		Microsoft
	_	öft
🏽 🛐 Start 🛛 🖄 🎉 / 🔯 Inbox - Microsoft Outlook 🛛 🖂 RE: URL for Configurati 🛛 🖉 Cooperative State R 🔤 CSREES Launches New 🛛 🖓 🚟 🅀 🖒 🏧 💷 🖾 🖣	🎒 9:59 AM	1

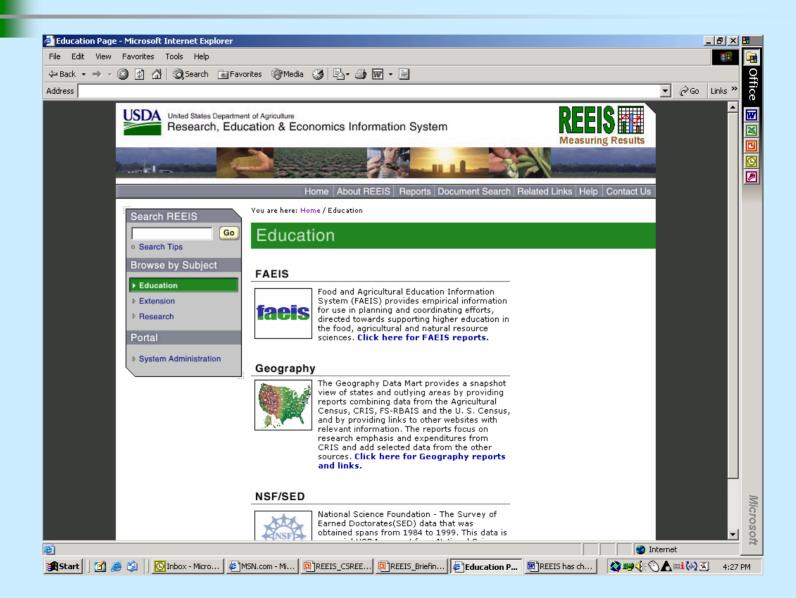
Application Organization

- Program Areas (Research, Education, and Extension)
 - Vertical Dark Grey Navigation Bar on Left of Screen
- Structured Data (unshaded rectangular boxes at bottom of previous 'Data' chart)
 - 'Reports' on the horizontal navigation bar
- Documents/Unstructured Data (shaded rectangular boxes at the bottom of previous 'Data' chart)
 - 'Document Search' on the horizontal navigation bar
- Related Data Sources
 - 'Related Links' on the horizontal navigation bar

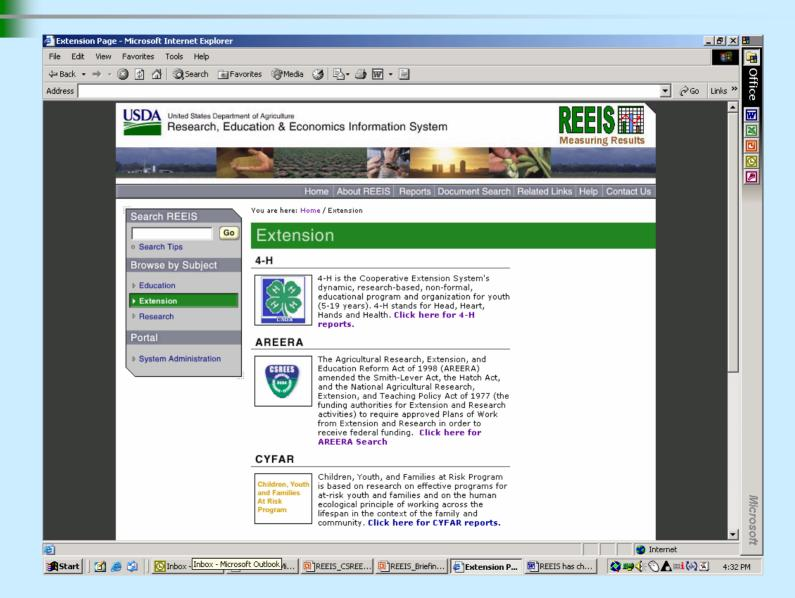
Program Area



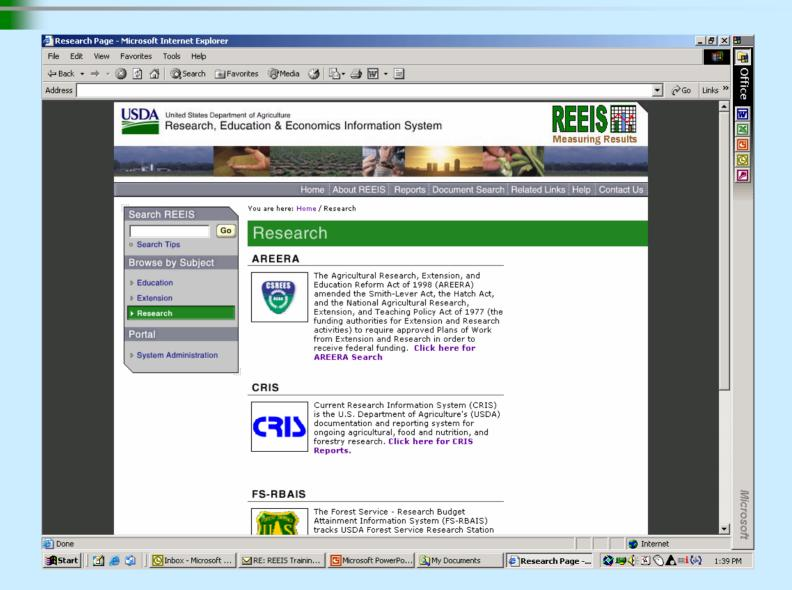
Program Area (Education)



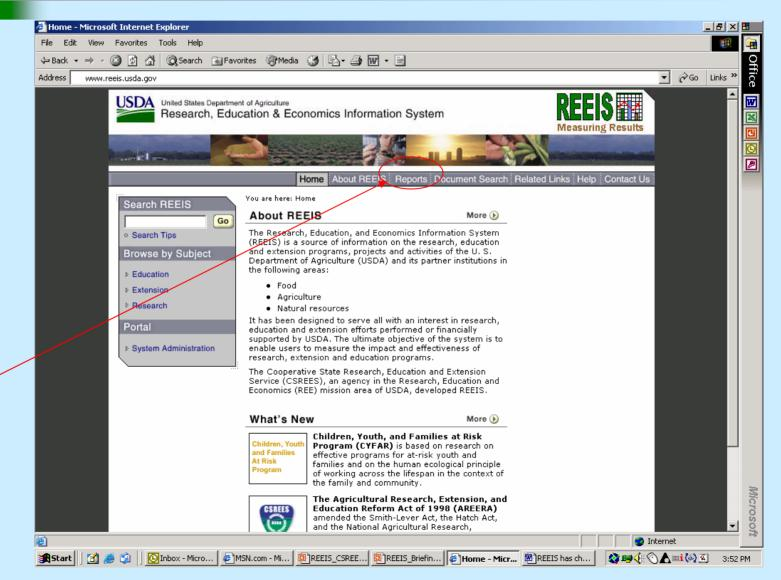
Program Area (Extension)



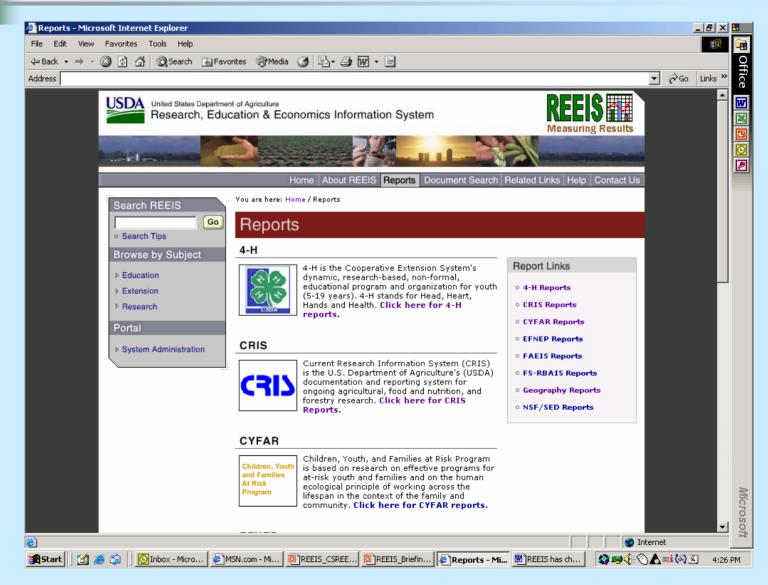
Program Area (Research)



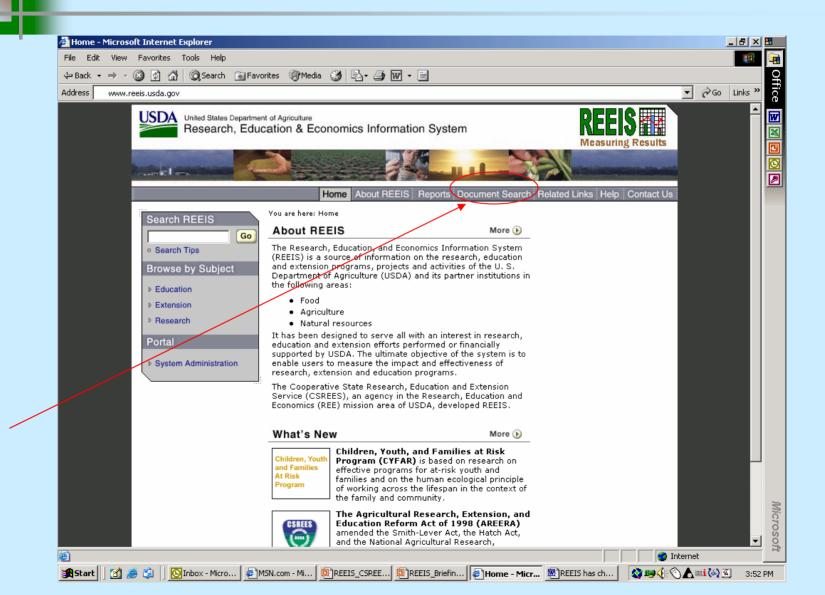
Structured Data



Structured Data (Concluded)



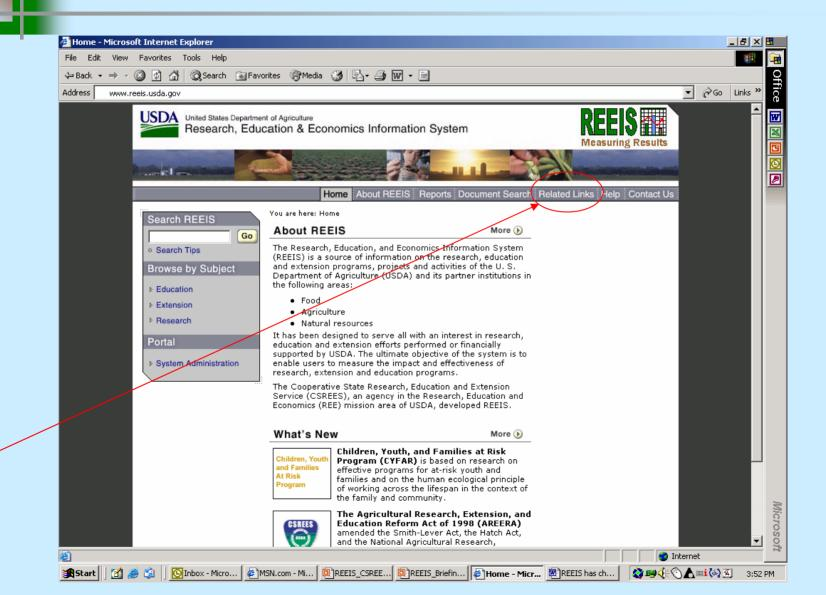
Unstructured Data



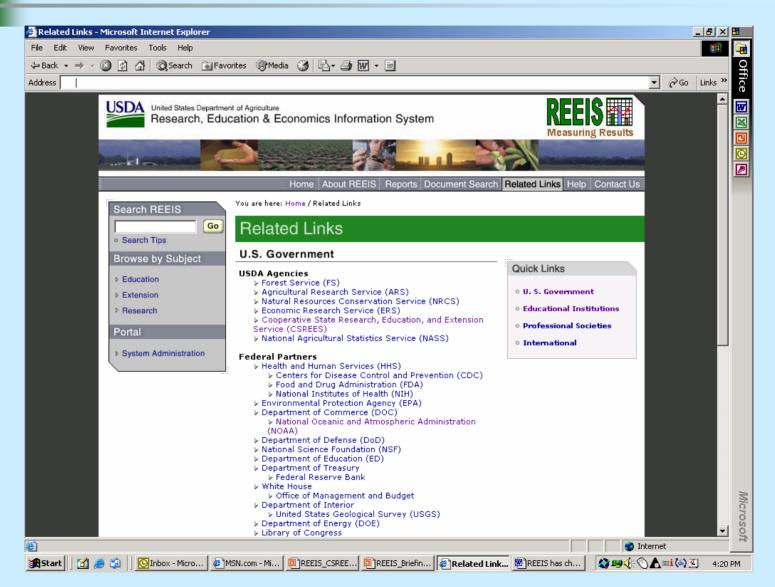
Unstructured Data (Concluded)



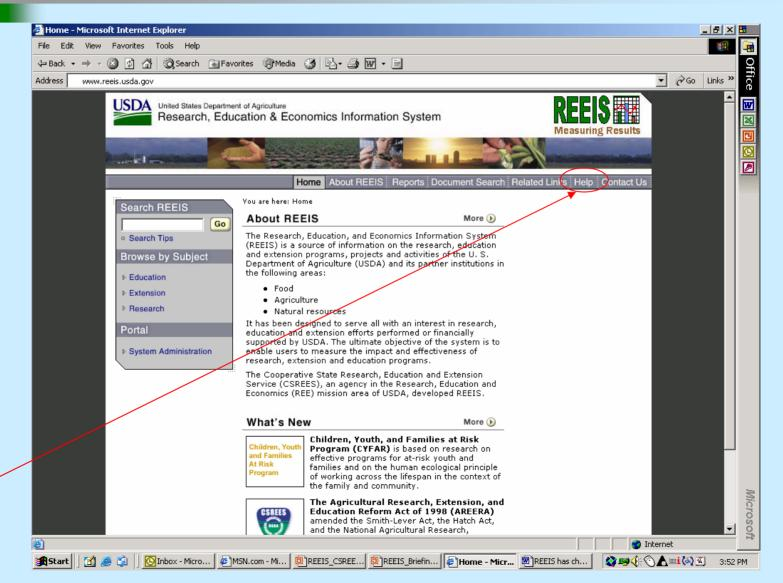
Related Data Sources



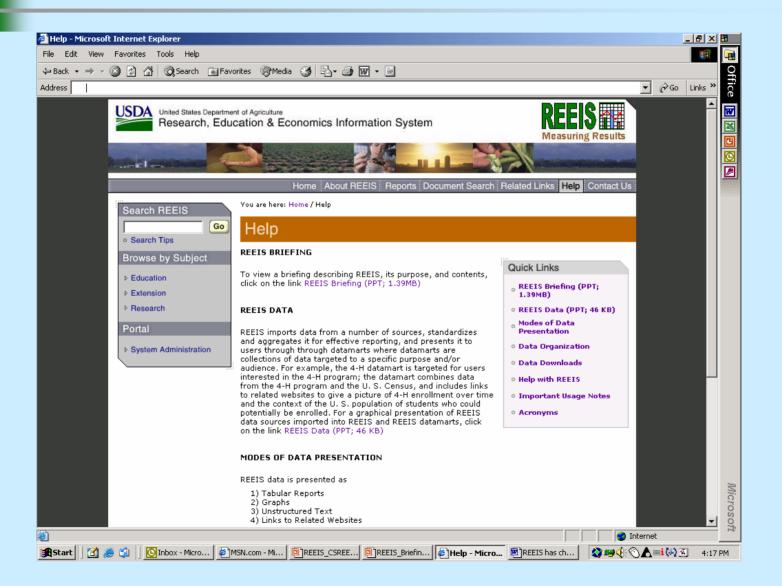
Related Data Sources (Concluded)



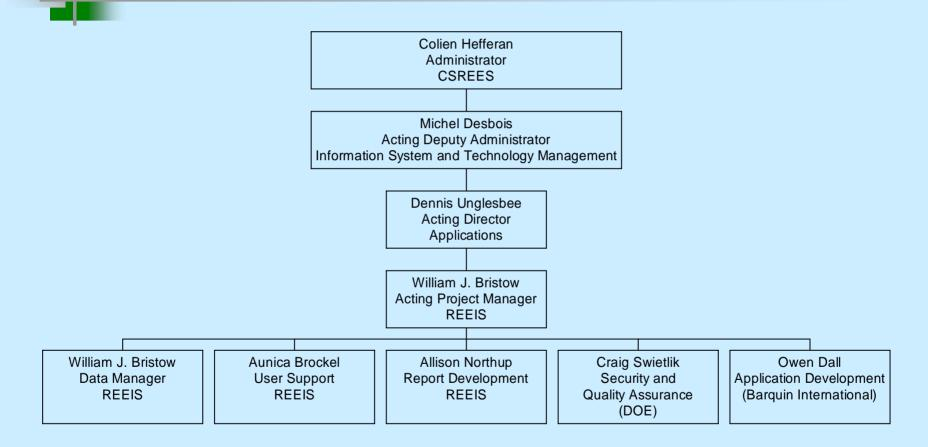
Help



Help (Concluded)



Project Management



Primary Points of Contact

- William J. (Bill) Bristow (Acting Project Manager)
 - <u>bbristow@csrees.usda.gov</u>
 - 202-690-1956
- Aunica Brockel (User Support)
 - <u>abrockel@csrees.usda.gov</u>
 - 202-401-0253

Data Mart Descriptions

Current Research Information CIIS Current Research System (CRIS) Data Mart

- The CRIS Data Mart delivers current research expenditure, principal investigator, and scientist years data. Specific functionality includes the following:
 - Semi-canned user reports (30 reports)
 - Drop down lists for choice of state, funding source category, funding source name, research problem area, institution, year, field of science, subject of investigation, performance goal, and agency service category
 - Data export in numerous formats (*.xls, *.htm, *.txt, *.csv, *.prn, *.dcs, *.dif, *.slk, *.wks)
 - Annual data refresh

Expanded Food and Nutrition Education Program (EFNEP) Data Mart



- The EFNEP Data Mart delivers program benefit and impact data. Specific functionality includes the following:
 - Semi-canned user reports (19 reports)
 - Drop down lists for choice of year, state, and volunteer type
 - Drill up / drill down capabilities (i.e., region \rightarrow state)
 - Data export in numerous formats (*.xls, *.htm, *.txt, *.csv, *.prn, *.dcs, *.dif, *.slk, *.wks)
 - Annual data refresh

Food and Agricultural Education **facts** Information System (FAEIS) Data Mart

- The FAEIS Data Mart delivers university and college enrollment, degree, and faculty data. Specific functionality includes the following:
 - Semi-canned user reports (13 reports)
 - Drop down lists for choice of year, state, classification of instructional programs (CIP), and institution
 - 'Student Degrees Awarded by Ethnicity over Time' has embedded graph
 - Drill up / drill down capabilities (i.e., region \rightarrow state)
 - Data export in numerous formats (*.xls, *.htm, *.txt, *.csv, *.prn, *.dcs, *.dif, *.slk, *.wks)
 - Annual data refresh

Forest Service - Research Budget Attainment Information System (FS-RBAIS) Data Mart



- The FS-RBAIS Data Mart delivers forestry research, budget, and publication data. Specific reporting functionality includes the following:
 - Semi-canned user reports (14 reports)
 - Drop down lists for choice of year, state, research topic, area, and station name
 - Drill up / drill down capabilities (i.e., region \rightarrow state)
 - Data export in numerous formats (*.xls, *.htm, *.txt, *.csv, *.prn, *.dcs, *.dif, *.slk, *.wks)
 - Annual data refresh

4-H Data Mart



- The 4-H Data Mart delivers 4-H youth development enrollment data.
 Specific functionality includes the following:
 - Semi-canned user reports (24 reports)
 - Drop down lists for choice of year, state, region, curriculum category
 - Drill up / drill down capabilities for some reports (i.e., region \rightarrow state)
 - All trend reports have graphs, 'Census Data' reports have graphs
 - Data export in numerous formats (*.xls, *.htm, *.txt, *.csv, *.prn, *.dcs, *.dif, *.slk, *.wks)
 - Annual data refresh

Geography Data Mart

- The Geography Data Mart delivers, by states and outlying areas, research project and expenditure summaries, research emphasis breakdown, and selected U. S. Census and agricultural census data. Specific functionality includes the following:
 - Semi-canned user reports (3 reports)
 - Links to the Economic Research Service (ERS) website for state fact sheets, and to CSREES state partner websites
 - Drill down capabilities for research expenditures (i.e., from organization type to funding source)
 - Data refresh varies with source

CYFAR Data Mart

- The Children, Youth, and Families at Risk Program (CYFAR) Data Mart delivers program content, delivery method and population data. Specific functionality includes the following:
 - Semi-canned user reports (14 reports)
 - Drop down lists for choice of year, state, recipient age group, location within state, program content, and delivery method
 - Multiple select feature (4 of the 14 reports) allows users to select multiple choices from a drop down list
 - Drill up / drill down capabilities (i.e., state \rightarrow location in state)
 - 'Population Served by Age', 'Population Served by Race/Ethnicity and Year', 'Multi-Select Delivery Methods', and 'Multi-Select Program Contents' reports have embedded graphs
 - Data export in numerous formats (*.xls, *.htm, *.txt, *.csv, *.prn, *.dcs, *.dif, *.slk, *.wks)
 - Annual data refresh

AREERA Data Mart

- The AREERA Data Mart provides access to research and extension Plans of Work and Accomplishment Reports. Specific functionality includes the following:
 - Viewing files that contain the text of documents in PDF format
 - Drop down lists for choice of year and state, and a check box to include Plans of Work, and/or Accomplishment Reports in the list of viewable documents
 - Search of AREERA documents using Concept Search
 - Annual data refresh